# **GPVP-25** series

25W Constant Voltage LED Power Supply with PFC function





#### ■ Features:

- Constant voltage design
- Universal AC input range
  - Built-in PFC function
- Protections: Overload / Over voltage / Short circuit / Over Temperature
  - Cooling by free air convection
    - Isolation class II
  - Double insulation of Input and output wires
    - IP67 Protection level [5]

© ELECTRICAL SPECIFICATION		
MODEL	GPVP-25-12	GPVP-25-24
OUTPUT		
Rated Voltage	12V	24V
Rated Current	2A	1A
Current Range	0 ÷ 2A	0 ÷ 1A
Rated Power	24W	
Line Regulation	± 1%	
Load Regulation	± 2%	
Tolerance [3]	± 3%	
Ripple & Noise (max.) [2]	$200mV_{\text{P-P}}$	$200 mV_{\text{P-P}}$
Setup, RiseTime [4]	500ms, 15ms / 230VAC at full load	
Hold up Time (typ.)	20ms / 230VAC at full load	

INPUT		
Voltage Range	90 ÷ 264VAC; 127 ÷ 370VDC	
Frequency Range	47 ÷ 63Hz	
Efiiciency (typ.)	82%	84%
AC Current (typ.)	0.32A / 115VAC, 0.15A / 230VAC	
Power Factor (typ.)	PF > 0.9 / 230VAC; PF > 0.95 / 115VAC	
Leakage Current (max.)	0.25mA / 240VAC	

Overload	Range: 110-150% rated power	
	Type: hiccup mode, auto-recover	y.
hort Circuit	Type: hiccup mode, auto-recover	y.
Over Voltage	Range: 14-19V	Range: 28-39V
	Type: hiccup mode, auto-recover	у.
Over Temperature	140°C±10°C(detect on main cont	rol IC)
	Type: shut off, re-power on to rec	covery

GPVP-25-spec-EN-R0 29.01.2019 1/3

# **GPVP-25** series





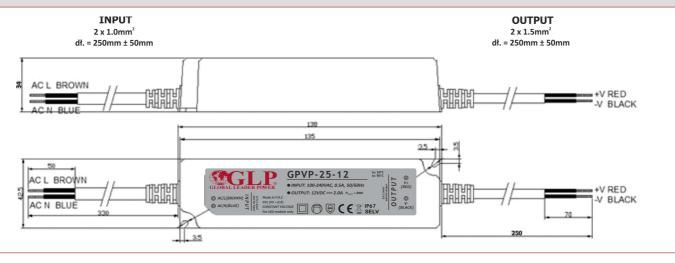
WORKING ENVIRONMENT	
Working Temperature	-30°C ÷ 70°C (refer to Derating Curve), ta: 50°C; tc: 90°C
Working Humidity	20 ÷ 90% RH non-condensing
Storage Temperature and Humidity	-30°C ÷ 80°C, 10 ÷ 95% RH non-condensing

SAFETY and EMC REGULATIONS	
Safety Standards	Compliance to EN 61347-1, EN 61347-2-13
Withstand Voltage	IN/OUT: 3kVAC
Isolation Resistance	IN/OUT: 100MΩ/500VDC/25°C/70%
EMC Emission	Compliance to EN55015
EMC Immunity	Compliance to EN61547
Harmonic Current	Compliance to EN61000-3-3; EN61000-3-2

OTHERS	
DIMENSIONS	138 x 42.5 x 34mm (L x W x H)
Weight	360g

- 1. All parameters NOT specially mentioned are measured at 230VAC input, rated load and 25°C of ambient temperature.
  2. Ripple & noise are measured at 20MHz of bandwidth by using a 12" twisted pair-wire terminated with a 0.1µF i 47µF parallel capacitor.
- 3. Tolerance includes set up tolerance, line regulation and load regulation.
- 4. Setup and rise time is measured from 0 to 90% rated output voltage.
- $5. \, \textit{Suitable for indoor or outdoor use. Please avoid direct exposure to sunlight and immersion in water for over 30 \, \textit{minutes}.}$
- 6.Power supply is considered as component not indented to apply by end-user. Power supply meets safety and EMC standards however the final equipment with power supply must be re-quality to comply with EMC Directives.

## **MECHANICAL SPECIFICATION**



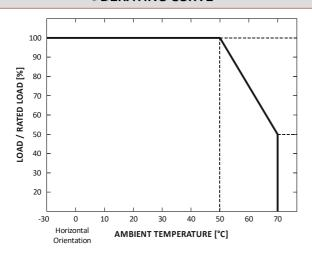
GPVP-25-spec-EN-R0 29.01.2019 2/3

# **GPVP-25** series

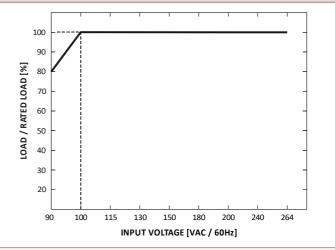
25W Constant Voltage LED Power Supply with PFC function



### **ODERATING CURVE**



### **STATIC CHARACTERISTIC**



GPVP-25-spec-EN-R0 29.01.2019 3/3